

Technical Details for Printings

Thermal-Transfer Printing









For thermal-transfer printing we need your logo as a vector file (.pdf; .eps; .ai or .svg). The maximum height of a logo on the panel is 27 cm.

Would you like to know how exactly our thermal-transfer printing works? Here is <u>the link</u> to the printing video.

Sublimation Printing









For a full-surface sublimation print we need:

- The print file in 1:1 scale with a resolution of 100 dpi; or in 1:10 scale with a resolution of 300 dpi.
- All fonts must be converted into paths.
- The print file without overhang and without crop marks.
- All images must be embedded in the file.

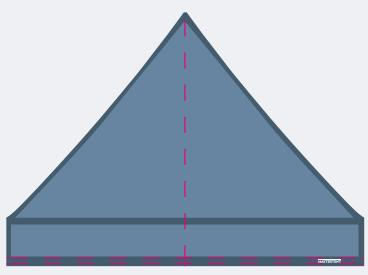
Do you want to know how exactly our sublimation printing works? Here is <u>the link</u> to the printing video.



Printable Surfaces


Thermal-Transfer Printing

Roof



Maximum print height on the panel: 27 cm

Sidewall



Note

Printing on the double seams is possible,
but not advantageous.

Seam Fabric

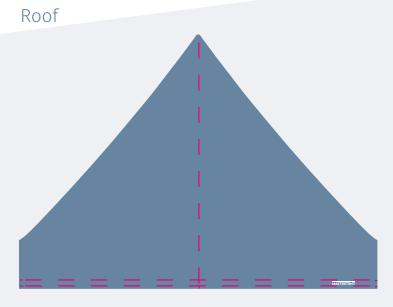
Thermal-transfer print area

Available fabric colours:



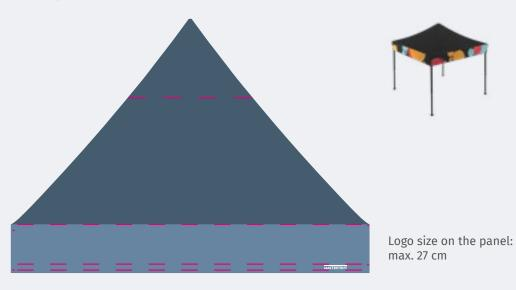


Sublimation Printing



Logo size on the panel: max. 27 cm

Roof panel with cross seam

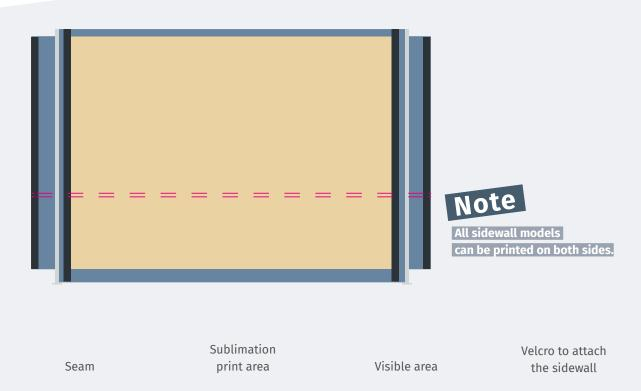


Sublimation
Seam Fabric print area



Sublimation Print

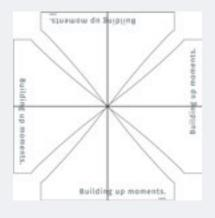
Sidewall





Print Examples

Thermal-Transfer Printing







Sublimation Printing











